PreCollege 2023

We are accepting WAITLIST APPLICATIONS ONLY as of March 7, 2023.

Use code **PC23WV_2** to cover the application fee. *If you were given a different code, please use it. Should a space become available, the student will be offered placement. Upon accepting, the tuition deposit will be due. The balance is due on or before **May 10, 2023.**

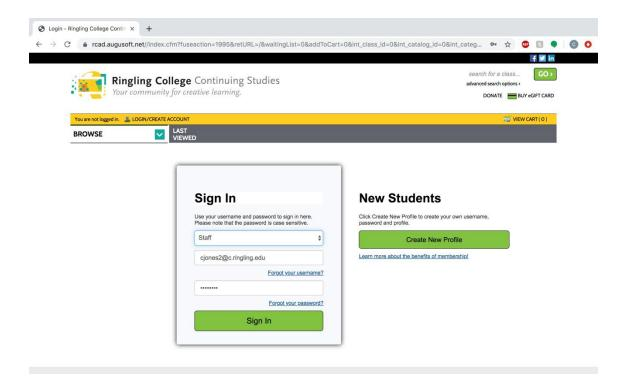
STEP 1 of 3: Set-up New Student Profile

When prompted by the link below, the **STUDENT** will create an Augusoft account on rcad.augusoft.net. **Retain your login information** to access your account for future payments.

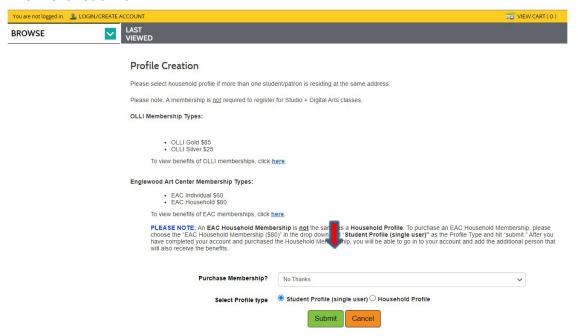
 To begin, click <u>here</u> and add the PreCollege Application Fee to your cart... follow instructions below

Help with Augusoft:

- 1. Add the "PreCollege Application Fee" to Cart
- 2. Select **CREATE NEW PROFILE** under **New Students** or sign into your existing account. If you have an existing account, DO NOT create a new account; use the existing login information. If you forgot your ID or password email precollege@ringling.edu



- 3. Select **NO THANKS** in the Membership Drop-down menu. No membership is required.
- 4. Check 'Student Profile (single user)'. Do create a single account for the student (learner). <u>DO NOT create a household account with parents</u>, but
- 5. Click Submit.



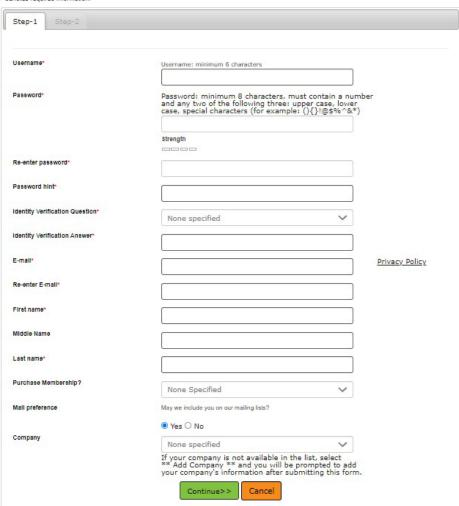
6. Complete the **CREATE NEW STUDENT PROFILE**

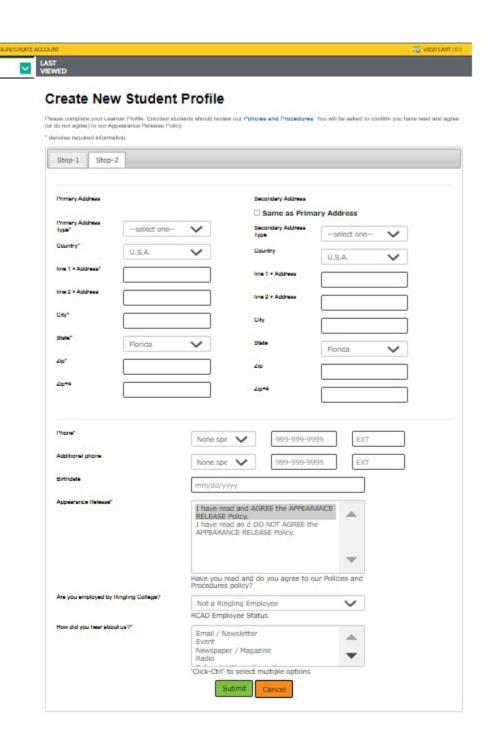
- Students must use their legally given name for this profile.
- Take a photo of these completed screens to save for your records.
- **KEEP** this login and password information to make future payments.
- Your contact and mailing information must be up-to-date. If you have a change of address prior to PreCollege, please email <u>precollege@ringling.edu</u>

Create New Student Profile

Please complete your Learner Profile. Enrolled students should review our Policies and Procedures. You will be asked to confirm you have read and agree (or do not agree) to our Appearance Release Policy.

* denotes required information.

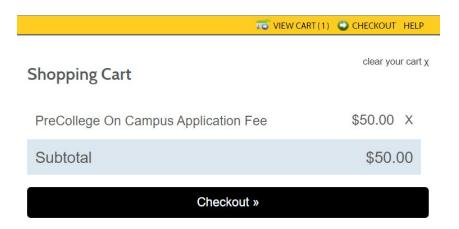




7. Click Submit.

BROWSE

8. In the top right-hand corner, click **View Cart** to confirm you have added the PreCollege Application Fee to cart.



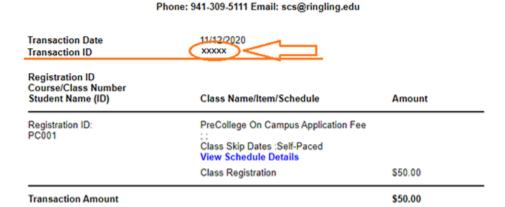
9. Click **Checkout** and follow the prompts to process payment.

You will then receive two emails (from scs@ringling.edu): a receipt and a confirmation.

Record the Transaction ID from the top of your receipt. *This is required to complete Step 2, The PreCollege Application*.

Transaction Receipt Ringling College Continuing Studies

1001 S. Tamiami Trail, Sarasota, FL 34236



STEP 2 of 3: Complete the PreCollege Application

To Complete the PreCollege 2023 Application. To fill out the Application Click: here.

PLEASE NOTE

• The **PreCollege application fee** must be paid in advance of completing STEP 2 of the PreCollege Application. You are required to enter the Transaction ID number from STEP 1. Please have this ready when you begin.

STEP 3 of 3: Request your Teacher Recommender to complete the FORM

After filling out your section of the PreCollege Application, you will need to invite your Teacher or Counselor Recommender.

 Copy and paste this <u>Teacher Recommendation Form</u> link in an email, using this template requesting they complete the form on your behalf <u>within 10 days</u>. An emailed or mailed letter of recommendation will not be accepted. There is comment space on the form.

Hello [teacher name],

I am applying to the accredited Ringling PreCollege summer program! At your earliest convenience please complete the Recommendation Form at the link below within 10 days; my application will be reviewed following your submission. Teacher Recommendation Form

To learn more about the program visit at www.ringling.edu/precollege.

Thank you in advance, [student name] [student email]

 PreCollege Applications are not complete until the Recommendation has been submitted.

Early application is strongly advised to secure your seat in higher ranked Immersions

May 1, 2023: Last day to apply to PreCollege 2023

May 10, 2023: Payments-in-FULL + Accepted PreCollege Student Forms are DUE.

Questions: Review the PreCollege Student Handbook, and FAQs.

Email precollege@ringling.edu

Communication Essentials

You MUST save precollege@ringling.edu and scs@ringling.edu in your email contacts to assure all email is delivered to you and not diverted to your spam folder.

<u>Do not miss updates and important financial and</u> registration information.

APPLICATION REVIEW

Applications will be reviewed **only** upon receipt of all items required including:

- \$50 PreCollege Application Fee
- PreCollege STEP 2 Application Form
- Receipt of STEP 3, the Teacher Recommendation FORM

ACCEPTANCE

Upon receipt of the complete application package, your application will be reviewed. Notification of acceptance will be emailed to you, along with the invoice for all program fees. Payment of the \$500 TUITION DEPOSIT is due on the date specified. Upon receipt, the immersion reservations will be securely enrolled.

IMMERSIONS TEMPORARY RESERVATIONS

Immersions offered in your acceptance letter will be pending confirmation until payment of the \$500 TUITION DEPOSIT is received. (Scholarship/Grant applicants see below). *Payments received after the specified DUE DATE may forfeit immersion seats offered.*

CONFIRMED ENROLLMENT Upon receipt of the tuition deposit, your immersion enrollments are CONFIRMED.

SCHOLARSHIPS & FINANCIAL GRANTS APPLICATION

The student must have submitted the PreCollege 2023 Application prior to making an application for a need-based scholarship/financial grant.

Due to limited funding, full scholarships are uncommon. Therefore, upon acceptance and notification of *reserved immersions*, the \$500 TUITION DEPOSIT is due on the date noted in the acceptance email. Timely payment will <u>secure the immersions offered</u>. If the Tuition Deposit is not received by the due date, the reserved seats may be moved to wait-list status, forfeiting

the temporary reservations. If payment is remitted at a later date, available immersions will be offered at that time.

Partial financial support may be offered, following committee review of:

- PreCollege Application and Teacher Recommendation
- Scholarship Grant Application
- Required financial documentation Incomplete applications will not be reviewed.

The Scholarship Application closes March 3, 2023.

Funding offers are emailed on or before April 1, 2023. You must ACCEPT or DECLINE the offer.

PreCollege provides financial assistance through scholarships, grants, and matching funds in agreement with contributing organizations and College policies.

Need-based financial support opportunities are available through the application online at www.ringling.edu/precollege. In addition, please reach out to your local network, arts, and community foundations to inquire about financial support.

Communication Essentials

You MUST save precollege@ringling.edu and scs@ringling.edu in your email contacts to assure all email is delivered to you and not diverted to your spam folder.

<u>Do not miss updates and important financial and registration information.</u>